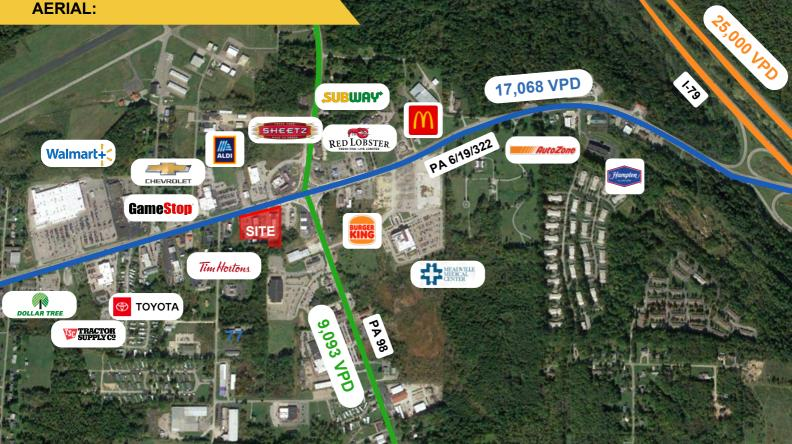
16513 Conneaut Lake Rd. Meadville, PA 16335 Sale Price: \$3,500,000 Lease Price: Buildings 1 & 3: \$9.25/sq. ft.

FOR SALE **OR LEASE**

Land: \$60,000/acre

AERIAL:



PROPERTY HIGHLIGHTS:

SALE PRICE:	\$3,500,000
LEASE PRICE:	
BUILDINGS 1 & 3: LAND:	\$9.25/sq. ft. NNN \$60,000 /acre NNN
PROPERTY GLA:	Up To 26,668 SF
ACRES:	Up To 4.41 Acres
ZONING:	Commercial
FRONTAGE:	± 500 ft.
TRAFFIC:	17,068 VPD - PA 6/19/322
	9,093 VPD - PA 98
INTERSTATE TRAFFIC:	25,000 VPD

 Prime commercial property with tremendous visibility in the heart of Meadville's commercial corridor. Perfect for restaurants, retail, or office.

 Adjacent to highest trafficked intersection in the market.

 Existing buildings and parking are well maintained and in excellent condition for reuse.

 Surrounding Tenants include Walmart, Aldi, Red Lobster, Timber Creek Brewery, McDonald's, Burger King, Tim Hortons, Sheetz, Family Tree, Tractor Supply Co, Toyota, Chevrolet, and many others.

 1/4 Mile from Meadville Medical Center new medical campus.



Baldwin Brothers, Inc. 2540 Village Common Dr. Erie, PA 16506

Gregory S. Baldwin T: 814.454.4541 x 239 Matthew J. Baldwin T: 814.454.4541 x 243

www.baldwinbros.com

development@baldwinbros.com

mbaldwin@baldwinbros.com

16513 Conneaut Lake Rd. Meadville, PA 16335 Sale Price: \$3,500,000 **Lease Price:** Buildings 1 & 3: \$9.25/sq. ft. FOR SALE Or lease

Land: \$60,000/acre



PROPERTY DETAILS:

EXISTING PROPERTY GLA: Up To 26,668		68 SF		
ACRES:		Up To 4.41 Acres		
FRONTAGE:	Up To +500 ft.			
PARCELS:		Multiple parcel sizes & configurations available.		
ACCESS:	Multiple points of full access.			
VISIBILITY:	Direct visibility from Sheetz, Aldi, PA 6/322, and round-a-bout.			
DEMO SNAPSHOT:	5 MILE	: 7 MILE:	10 MILE:	
POPULATION	25,274	32,720	42,937	
MEDIAN HH INCOME	\$48,380	\$51,140	\$53,110	





Baldwin Brothers, Inc. 2540 Village Common Dr. Erie, PA 16506

Gregory S. Baldwin T: 814.454.4541 x 239 **Matthew J. Baldwin** T: 814.454.4541 x 243

www.baldwinbros.com

development@baldwinbros.com

mbaldwin@baldwinbros.com

16513 Conneaut Lake Rd. Meadville, PA 16335 Sale Price: \$3,500,000 Lease Price: Buildings 1 & 3: \$9.25/sq. ft.

FOR SALE OR LEASE

Land: \$60,000/acre

SITE OVERVIEW:



PROPERTY DETAILS:

EXISTING PROPERTY (GLA: U	р То 26,6	68 SF
	1	1,300 SF ((Building 1)
AVAILABLE:	3,	,500 SF	(Building 2)
	10	0,460 SF	(Building 3)
	1,	,428 SF	(Building 4)
DEMO SNAPSHOT:	5 MILE:	7 MILE:	10 MILE:
POPULATION	25,274	32,720	42,937
MEDIAN HH INCOME	\$48,380	\$51,140	\$53,110





Baldwin Brothers, Inc. 2540 Village Common Dr. Erie, PA 16506

www.baldwinbros.com

Gregory S. Baldwin T: 814.454.4541 x 239

development@baldwinbros.com

Matthew J. Baldwin T: 814.454.4541 x 243

mbaldwin@baldwinbros.com

16513 Conneaut Lake Rd. Meadville, PA 16335 Sale Price: \$3,500,000 Lease Price: Buildings 1 & 3: \$9.25/sq. ft. FOR SALE Or lease


Land: \$60,000/acre

BUILDING 1: 11,300 SF













Baldwin Brothers, Inc. 2540 Village Common Dr. Erie, PA 16506

www.baldwinbros.com

Gregory S. Baldwin T: 814.454.4541 x 239

development@baldwinbros.com

Matthew J. Baldwin T: 814.454.4541 x 243

mbaldwin@baldwinbros.com

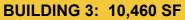
16513 Conneaut Lake Rd. Meadville, PA 16335 Sale Price: \$3,500,000 **Lease Price:** Buildings 1 & 3: \$9.25/sq. ft.


FOR SALE Or lease

Land: \$60,000/acre

BUILDING 2: 3,500 SF









BUILDING 4: 1,428 SF





Baldwin Brothers, Inc. 2540 Village Common Dr. Erie, PA 16506

T: 814.454.4541 x 239

Matthew J. Baldwin T: 814.454.4541 x 243

www.baldwinbros.com

development@baldwinbros.com

Gregory S. Baldwin

mbaldwin@baldwinbros.com